Test file for mfpic4ode package

Robert Mařík

January 1, 2008

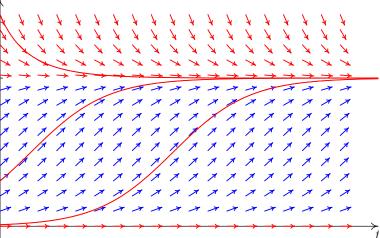
See the source file ${\tt demo.tex}$ for comments in the $T_{\!E\!}X$ code.

1 Logistic equation

Here we draw a simple picture which describes stability of stationary points of teh equation and then draw phase portrait of the equation.

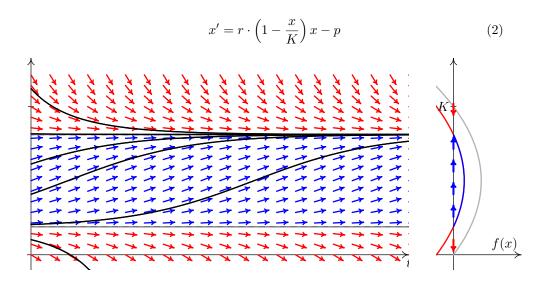
$$x' = r \cdot \left(1 - \frac{x}{K}\right) x \tag{1}$$

Stability and sign of the right–hand side.



2 Logistic equation with harvesting

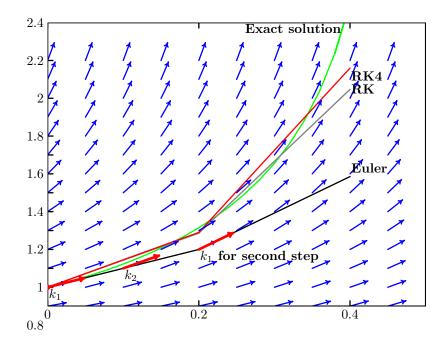
Similar to the previous picture, but both pictures are drawn together to see the relations between them.



3 Three numerical methods for ODEs

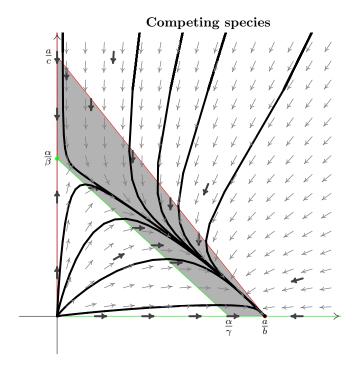
Here we draw solution of ODE using all three available numerical methods. We use big step to see the difference between Euler, Runge–Kutta and fourth order Runge–Kutta method.

$$\begin{array}{c} y' = x + y^{3} \\ y(0) = 1 \end{array} \qquad \begin{array}{c} x_{n+1} = x_{n} + h \\ y_{n+1} = y_{n} + kh \\ h = 0.2 \end{array}$$



4 Autonomous systems

We draw the phase portrait of autonomous system, nulclines, invariant set between nulclines, trajectories. We draw arrows in regular grid and add few more arrows on nulclines and outside the regular grid.



Pedator prey system with HollingII response function

