Example for fullpage floats

Herbert Voß

September 1, 2022

Contents

| 1 | Hea | iding on Level 1 (section) | 2 | | | | | | | | |
|---|------|--|----|--|--|--|--|--|--|--|--|
| | 1.1 | Heading on Level 2 (subsection) | 2 | | | | | | | | |
| | | 1.1.1 Heading on Level 3 (subsubsection) | 2 | | | | | | | | |
| 2 | List | s | 3 | | | | | | | | |
| | 2.1 | Example for list (itemize) | 3 | | | | | | | | |
| | | 2.1.1 Example for list (4*itemize) | 3 | | | | | | | | |
| | 2.2 | Example for list (enumerate) | 3 | | | | | | | | |
| | | 2.2.1 Example for list (4*enumerate) | 4 | | | | | | | | |
| | 2.3 | Example for list (description) | 4 | | | | | | | | |
| | | 2.3.1 Example for list (4*description) | 4 | | | | | | | | |
| 3 | File | multi-default1s1c | 4 | | | | | | | | |
| 4 | Hea | Heading on Level 1 (section) 5 | | | | | | | | | |
| | 4.1 | Heading on Level 2 (subsection) | 7 | | | | | | | | |
| | | 4.1.1 Heading on Level 3 (subsubsection) | 7 | | | | | | | | |
| 5 | List | s | 7 | | | | | | | | |
| | 5.1 | Example for list (itemize) | 7 | | | | | | | | |
| | | 5.1.1 Example for list (4*itemize) | 8 | | | | | | | | |
| | 5.2 | Example for list (enumerate) | 8 | | | | | | | | |
| | | 5.2.1 Example for list (4*enumerate) | 8 | | | | | | | | |
| | 5.3 | Example for list (description) | 8 | | | | | | | | |
| | | 5.3.1 Example for list (4*description) | 9 | | | | | | | | |
| 6 | Hea | ading on Level 1 (section) | 9 | | | | | | | | |
| | 6.1 | | 10 | | | | | | | | |
| | | | 10 | | | | | | | | |

1 Heading on Level 1 (section)

| Lists | 3 | 12 |
|-------|--|--|
| 7.1 | Example for list (itemize) | 12 |
| | 7.1.1 Example for list (4*itemize) | 12 |
| 7.2 | Example for list (enumerate) | 12 |
| | 7.2.1 Example for list (4*enumerate) | 12 |
| 7.3 | Example for list (description) | 13 |
| | 7.3.1 Example for list (4*description) | 13 |
| | 7.17.2 | Lists 7.1 Example for list (itemize) 7.1.1 Example for list (4*itemize) 7.2 Example for list (enumerate) 7.2.1 Example for list (4*enumerate) 7.3 Example for list (description) 7.3.1 Example for list (4*description) |

1 Heading on Level 1 (section)

Hello, here is some text without a meaning. This text should show what a printed text will look like at this place. If you read this text, you will get no information. Really? Is there no information? Is there a difference between this text and some nonsense like "Huardest gefburn"? Kjift – not at all! A blind text like this gives you information about the selected font, how the letters are written and an impression of the look. This text should contain all letters of the alphabet and it should be written in of the original language. There is no need for special content, but the length of words should match the language.

1.1 Heading on Level 2 (subsection)

Hello, here is some text without a meaning. This text should show what a printed text will look like at this place. If you read this text, you will get no information. Really? Is there no information? Is there a difference between this text and some nonsense like "Huardest gefburn"? Kjift – not at all! A blind text like this gives you information about the selected font, how the letters are written and an impression of the look. This text should contain all letters of the alphabet and it should be written in of the original language. There is no need for special content, but the length of words should match the language.

1.1.1 Heading on Level 3 (subsubsection)

Hello, here is some text without a meaning. This text should show what a printed text will look like at this place. If you read this text, you will get no information. Really? Is there no information? Is there a difference between this text and some nonsense like "Huardest gefburn"? Kjift – not at all! A blind text like this gives you information about the selected font, how the letters are written and an impression of the look. This text should contain all letters of the alphabet and it should be written in of the original language. There is no need for special content, but the length of words should match the language.

Heading on Level 4 (paragraph) Hello, here is some text without a meaning. This text should show what a printed text will look like at this place. If you read this text, you will get no information. Really? Is there no information? Is there a difference between this text and some nonsense like "Huardest gefburn"? Kjift – not at all! A blind text like this gives you information about the selected font, how the letters are written and an impression of the look. This text

should contain all letters of the alphabet and it should be written in of the original language. There is no need for special content, but the length of words should match the language.

2 Lists

2.1 Example for list (itemize)

- First item in a list
- Second item in a list
- Third item in a list
- Fourth item in a list
- Fifth item in a list

2.1.1 Example for list (4*itemize)

- First item in a list
 - First item in a list
 - * First item in a list
 - · First item in a list
 - · Second item in a list
 - * Second item in a list
 - Second item in a list
- Second item in a list

2.2 Example for list (enumerate)

- 1. First item in a list
- 2. Second item in a list
- 3. Third item in a list
- 4. Fourth item in a list
- 5. Fifth item in a list

2.2.1 Example for list (4*enumerate)

- 1. First item in a list
 - a) First item in a list
 - i. First item in a list
 - A. First item in a list
 - B. Second item in a list
 - ii. Second item in a list
 - b) Second item in a list
- 2. Second item in a list

2.3 Example for list (description)

First item in a list

Second item in a list

Third item in a list

Fourth item in a list

Fifth item in a list

2.3.1 Example for list (4*description)

First item in a list

First item in a list

First item in a list

First item in a list

Second item in a list

Second item in a list

Second item in a list

Second item in a list

3 File multi-default1s1c

The multi images~ $\verter{img:demo0}$ has a caption~ $\verter{img:demo0-cap}$.

The fullpage multifloat 1 on page 6 has a caption on the next page.

```
\captionsetup{singlelinecheck=false}
\hvFloat[fullpage,capPos=l,multiFloat]%
  +{figure}{\includegraphics[width=\linewidth]{CTAN}}%
                                                                         no 1
   [Short caption A]%
   {A Caption A of a ``fullpage'' object, which follows on the left or
    right column. This can be an even or odd page. And some more text which has no
    real meaning because it fills only the space for a long caption.}%
   {img:demo0}%
  +{table}{\begin{tabular}{lrcp{3cm}}\hline
                                                                         no 2
           Linksbündig & Rechtsbündig & Zentriert & Parbox\\\hline
                       & R & C
                                                 & P\\
                       & right
                                      & center
                                                 & Text with possible linebreaks\\
            \multicolumn{4}{c}{Multicolumn over all columns}\\\hline
          \end{tabular}}%
   [Short Caption B]%
   {A Caption B of a ``fullpage'' object, which follows on the left or
        right column. This can be an even or odd page.}{}%
  +{figure}{\includegraphics[width=\linewidth]{CTAN}}%
                                                                          no 3
   {A Caption C of a ``fullpage'' object, which follows on the left or
      right column.}%
   {img:demo1}
  +{figure}{\includegraphics[width=\linewidth]{CTAN}}%%
                                                                          no 4
   {A Caption C of a ``fullpage'' object, which follows on the left or
      right column.}%
   {imq:demo2}
```

Float Multi

4 Heading on Level 1 (section)

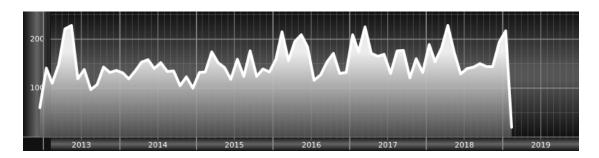
Hello, here is some text without a meaning. This text should show what a printed text will look like at this place. If you read this text, you will get no information. Really? Is there no information? Is there a difference between this text and some nonsense like "Huardest gefburn"? Kjift – not at all! A blind text like this gives you information about the selected font, how the letters are written and an impression of the look. This text should contain all letters of the alphabet and it should be written in of the original language. There is no need for special

Figure 1: A Caption A of a "fullpage" object, which follows on the left or right column. This can be an even or odd page. And some more text which has no real meaning because it fills only the space for a long caption.

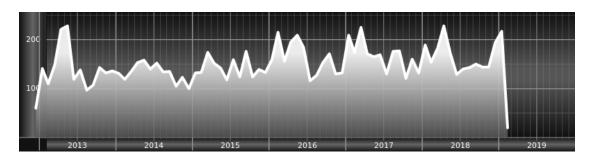
Table 1: A Caption B of a "fullpage" object, which follows on the left or right column. This can be an even or odd page.

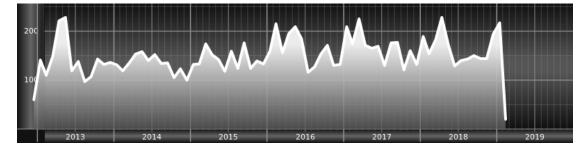
Figure 2: A Caption C of a "fullpage" object, which follows on the left or right column.

Figure 3: A Caption D of a "fullpage" object, which follows on the left or right column.



| Linksbündig | Rechtsbündig | Zentriert | Parbox | | |
|------------------------------|--------------|-----------|--------------------|--|--|
| L | R | С | P | | |
| left | right | center | Text with possible | | |
| | | | linebreaks | | |
| Multicolumn over all columns | | | | | |





content, but the length of words should match the language.

4.1 Heading on Level 2 (subsection)

Hello, here is some text without a meaning. This text should show what a printed text will look like at this place. If you read this text, you will get no information. Really? Is there no information? Is there a difference between this text and some nonsense like "Huardest gefburn"? Kjift – not at all! A blind text like this gives you information about the selected font, how the letters are written and an impression of the look. This text should contain all letters of the alphabet and it should be written in of the original language. There is no need for special content, but the length of words should match the language.

4.1.1 Heading on Level 3 (subsubsection)

Hello, here is some text without a meaning. This text should show what a printed text will look like at this place. If you read this text, you will get no information. Really? Is there no information? Is there a difference between this text and some nonsense like "Huardest gefburn"? Kjift – not at all! A blind text like this gives you information about the selected font, how the letters are written and an impression of the look. This text should contain all letters of the alphabet and it should be written in of the original language. There is no need for special content, but the length of words should match the language.

Heading on Level 4 (paragraph) Hello, here is some text without a meaning. This text should show what a printed text will look like at this place. If you read this text, you will get no information. Really? Is there no information? Is there a difference between this text and some nonsense like "Huardest gefburn"? Kjift – not at all! A blind text like this gives you information about the selected font, how the letters are written and an impression of the look. This text should contain all letters of the alphabet and it should be written in of the original language. There is no need for special content, but the length of words should match the language.

5 Lists

5.1 Example for list (itemize)

- First item in a list
- Second item in a list
- Third item in a list
- Fourth item in a list
- Fifth item in a list

5.1.1 Example for list (4*itemize)

- First item in a list
 - First item in a list
 - * First item in a list
 - · First item in a list
 - · Second item in a list
 - * Second item in a list
 - Second item in a list
- Second item in a list

5.2 Example for list (enumerate)

- 1. First item in a list
- 2. Second item in a list
- 3. Third item in a list
- 4. Fourth item in a list
- 5. Fifth item in a list

5.2.1 Example for list (4*enumerate)

- 1. First item in a list
 - a) First item in a list
 - i. First item in a list
 - A. First item in a list
 - B. Second item in a list
 - ii. Second item in a list
 - b) Second item in a list
- 2. Second item in a list

5.3 Example for list (description)

First item in a list

Second item in a list

Third item in a list

Fourth item in a list

Fifth item in a list

5.3.1 Example for list (4*description)

```
First item in a list
      First item in a list
            First item in a list
                First item in a list
                Second item in a list
            Second item in a list
      Second item in a list
Second item in a list
\captionsetup{singlelinecheck=false}
\hvFloat[fullpage,capPos=l,multiFloat]%
  +{figure}{\includegraphics[width=\linewidth]{CTAN}}%
                                                                        no 1
  [Short caption A]%
  {A Caption A of a ``fullpage'' object, which follows on the left or
   right column. This can be an even or odd page. And some more text which has no
    real meaning because it fills only the space for a long caption.}%
  {img:demo3}%
  +{table}{\begin{tabular}{lrcp{3cm}}\hline
                                                                        no 2
           Linksbündig & Rechtsbündig & Zentriert & Parbox\\\hline
                       & R
                                     & C
                                                  & P\\
           left
                       & right
                                      & center
                                                 & Text with possible linebreaks\\
           \mbox{\mbox{\mbox{$\setminus$}}}\
          \end{tabular}}%
  [Short Caption B]%
  {A Caption B of a ``fullpage'' object, which follows on the left or
        right column. This can be an even or odd page.}{}%
  +{figure}{\includegraphics[width=\linewidth]{CTAN}}%%
                                                                         no 3
  {A Caption C of a ``fullpage'' object, which follows on the left or
      right column.}%
  {img:demo4}
  +{figure}{\includegraphics[width=\linewidth]{CTAN}}%%
                                                                         no 4
  {A Caption C of a ``fullpage'' object, which follows on the left or
      right column.}%
  {img:demo5}
```

Float Multi

6 Heading on Level 1 (section)

Hello, here is some text without a meaning. This text should show what a printed text will look like at this place. If you read this text, you will get no information. Really? Is there no information? Is there a difference between this text and some nonsense like "Huardest gefburn"?

6 Heading on Level 1 (section)

Kjift – not at all! A blind text like this gives you information about the selected font, how the letters are written and an impression of the look. This text should contain all letters of the alphabet and it should be written in of the original language. There is no need for special content, but the length of words should match the language.

6.1 Heading on Level 2 (subsection)

Hello, here is some text without a meaning. This text should show what a printed text will look like at this place. If you read this text, you will get no information. Really? Is there no information? Is there a difference between this text and some nonsense like "Huardest gefburn"? Kjift – not at all! A blind text like this gives you information about the selected font, how the letters are written and an impression of the look. This text should contain all letters of the alphabet and it should be written in of the original language. There is no need for special content, but the length of words should match the language.

6.1.1 Heading on Level 3 (subsubsection)

Hello, here is some text without a meaning. This text should show what a printed text will look like at this place. If you read this text, you will get no information. Really? Is there no information? Is there a difference between this text and some nonsense like "Huardest gefburn"? Kjift – not at all! A blind text like this gives you information about the selected font, how the letters are written and an impression of the look. This text should contain all letters of the alphabet and it should be written in of the original language. There is no need for special content, but the length of words should match the language.


Heading on Level 4 (paragraph) Hello, here is some text without a meaning. This text should show what a printed text will look like at this place. If you read this text, you will get no information. Really? Is there no information? Is there a difference between this text and some nonsense like "Huardest gefburn"? Kjift – not at all! A blind text like this gives you information about the selected font, how the letters are written and an impression of the look. This text should contain all letters of the alphabet and it should be written in of the original language. There is no need for special content, but the length of words should match the language.

Figure 4: A Caption A of a "fullpage" object, which follows on the left or right column. This can be an even or odd page. And some more text which has no real meaning because it fills only the space for a long caption.

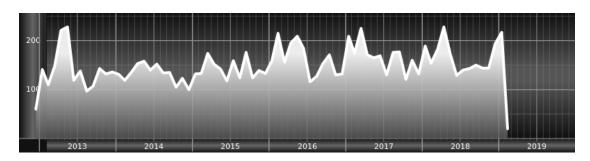
Table 2: A Caption B of a "fullpage" object, which follows on the left or right column. This can be an even or odd page.

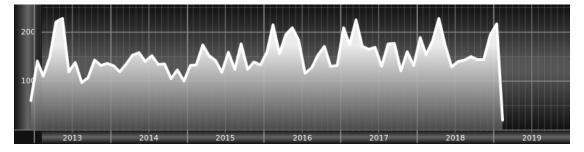
Figure 5: A Caption C of a "fullpage" object, which follows on the left or right column.

Figure 6: A Caption D of a "fullpage" object, which follows on the left or right column.



| Linksbündig | Rechtsbündig | Zentriert | Parbox | | |
|------------------------------|--------------|-----------|--------------------|--|--|
| L | R | С | P | | |
| left | right | center | Text with possible | | |
| | | | linebreaks | | |
| Multicolumn over all columns | | | | | |





7 Lists

7.1 Example for list (itemize)

- First item in a list
- Second item in a list
- Third item in a list
- Fourth item in a list
- Fifth item in a list

7.1.1 Example for list (4*itemize)

- First item in a list
 - First item in a list
 - * First item in a list
 - · First item in a list
 - · Second item in a list
 - * Second item in a list
 - Second item in a list
- Second item in a list

7.2 Example for list (enumerate)

- 1. First item in a list
- 2. Second item in a list
- 3. Third item in a list
- 4. Fourth item in a list
- 5. Fifth item in a list

7.2.1 Example for list (4*enumerate)

- 1. First item in a list
 - a) First item in a list
 - i. First item in a list
 - A. First item in a list
 - B. Second item in a list

- ii. Second item in a list
- b) Second item in a list
- 2. Second item in a list

7.3 Example for list (description)

First item in a list

Second item in a list

Third item in a list

Fourth item in a list

Fifth item in a list

7.3.1 Example for list (4*description)

First item in a list

Second item in a list

Hello, here is some text without a meaning. This text should show what a printed text will look like at this place. If you read this text, you will get no information. Really? Is there no information? Is there a difference between this text and some nonsense like "Huardest gefburn"? Kjift – not at all! A blind text like this gives you information about the selected font, how the letters are written and an impression of the look. This text should contain all letters of the alphabet and it should be written in of the original language. There is no need for special contents, but the length of words should match the language.

Hello, here is the second paragraph. Hello, here is some text without a meaning. This text should show what a printed text will look like at this place. If you read this text, you will get no information. Really? Is there no information? Is there a difference between this text and some nonsense like "Huardest gef- burn"? Kjift – not at all! A blind text like this gives you information about the selected font, how the letters are written and an impression of the look. This text should contain all letters of the alphabet and it should be written in of the original language. There is no need for spe- cial contents, but the length of words should match the language.

Hello, here is the third paragraph. Hello, here is some text without a meaning. This text should show what a printed text will look like at this place. If you read this text, you will get no information. Really? Is there no information? Is there a difference between this text and some nonsense like "Huardest gef- burn"? Kjift – not at all! A blind text like this gives you information about the selected font, how the letters are written and an impression of the look. This text should contain all letters of the alphabet and it should be written in of the original language. There is no need for spe- cial contents, but the length of words should match the language.

Hello, here is the forth paragraph. Hello, here is some text without a meaning. This text should show what a printed text will look like at this place. If you read this text, you will get no information. Really? Is there no information? Is there a difference between this text and some nonsense like "Huardest gef- burn"? Kjift – not at all! A blind text like this gives you information about the selected font, how the letters are written and an impression of the look. This text should contain all letters of the alphabet and it should be written in of the original language. There is no need for spe- cial contents, but the length of words should match the language.

Hello, here is the fifth paragraph. Hello, here is some text without a meaning. This text should show what a printed text will look like at this place. If you read this text, you will get no information. Really? Is there no information? Is there a difference between this text and some nonsense like "Huardest gef- burn"? Kjift – not at all! A blind text like this gives you information about the selected font, how the letters are written and an impression of the look. This text should contain all letters of the alphabet and it should be written in of the original language. There is no need for spe- cial contents, but the length of words should match the language.

Hello, here is some text without a meaning. This text should show what a printed text will look like at this place. If you read this text, you will get no information. Really? Is there no information? Is there a difference between this text and some nonsense like "Huardest gefburn"? Kjift – not at all! A blind text like this gives you information about the selected font, how the letters are written and an impression of the look. This text should contain all letters of the alphabet and it should be written in of the original language. There is no need for special content, but the length of words should match the language.